FEBRUARY - MARCH 2019



COCETON PTFE SURGICAL SUTURE



DESCRIPTION

- New Non-porous smooth d-PTE material.
- Will not absorb blood, saliva, bacteria and food residue.
- d-PTE material is more flexible thereby adapts to tissue volume changes during healing.
- White thread and black needle ensures excellent visibility in the surgical field.
- Needles are manufactured from an exotic metal alloy; resulting in a hard, razor-sharp edge.

NEEDLE SIZE CHART

Needle	Length	Shape	3/0	4/0	5/0	6/0
DS 1/2 circle Taper Cut	13mm	\bigcup				19005
	16mm	\bigcup	19000	19002	19004	
	19mm		19001	19003		

CLINICAL COMMENTS:

"Coreflon suture does not coil or tangle, sutures are flexible and do not cause tissue tension. Coreflon suture does not irritate soft tissue, does not cause inflammatory reactions, mucous membrane heals quickly and does not leave scars."

Dr n, med. Ziemowit Franaszek Poland "After one year of documented cases, I can only say this is the suture for "no failures" in everyday practice. Innovative, strong and "fancy" needle (especially the black one) with reliable mounting and versatile use."

Dr. Alecsandru Ionescu, DDS Bucharest, Romania "Coreflon supports tissues very well, does not loosen, increases patient comfort and reduces physical discomfort of removal the stitches to mimimum."

Jaroslaw Pospiech DDS, PhD Poland "I am delighted with excellent properties of Coreflon, especially thread's ability to stretch and to return to its original shape." Mario Kirste DDS, PhD Germany





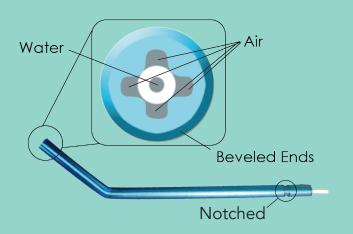


VP DENTAL & MEDICAL SUPPLIES PO Box 1734
Coorparoo DC 4151
P: 0438 866 917 | F: 07 3342 6390
Accounts: 07 3342 6991
info@vpdentalandmedical.com.au
www.vpdentalandmedical.com.au





Unique Quad Air Core Design



BENEFITS

- Unique Quad Air Core design for 100% dry air.
- Beveled end for patient comfort.
- Notched for secure O-Ring locking.
- Eliminates cross contamination.



Multicoloured

FEBRUARY MARCH 2019





3705 Micro Applicator Regular Orange 2.5mm



X-Fine White 1.5mm





SURGICAL BURS

Micro Applicator

Fine Mauve 2.0mm

LESS CLOGGING

Bone removal and discharge of material is a efficiently due to SS White's unique blade geometry.

FAST CUTTING

Sectioning teeth into manageable components can be done quickly using SS White burs.





\$11.25 Each

55116 HP TF 702 016 51mm Sterile 30023

Minimum Order - 10



55121 HP TF 702 016 65mm Sterile 30037

FEBRUARY MARCH 2019

DRY SOCKET PASTE alveolex curativo alveolar com própolis so exclusivo do Cirurgião Dentista anter longe do alcance das lanças

\$56.10 15000 Alveolex Dry Socket Paste

DESCRIPTION

- A non eugenol paste formulated to relieve the symptoms of alveolar osteitis
- Stimulates clot formation
- Easy to apply and adheres well to the alveolar
- Reduces post operative pain

BENEFITS

- Quick patient pain relief
- Moldable for ease of placement
- Reduces healing time
- Ideal for diabetic patients
- Less expensive than other

STERILISATION MONITORING



Pkt - 250

54080

Pkt - 250

54081



Helix Test 1xPCD + 250 strips



FEBRUARY MARCH 2019



OFFER!

BUY 36 Pkts/12

@ \$4.20 each, RECEIVE
36 Pkts/12 FREE
PLUS 1 x SURGERY STAND

*NET PRICE \$4.20



INCREASE SURGERY REVENUES SURGERY COST

SURGERY COST (72 x \$2.10)

\$151.20

RRP (72 x \$5.95)

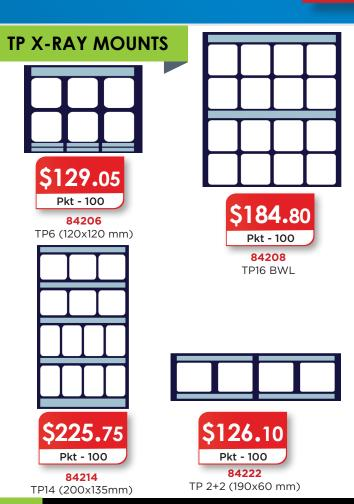
\$428.40

SURGERY PROFIT


\$277.20

*PROFIT ON SALE OF 72 PKTS

FREE STAND BONUS PRODUCT







DESCRIPTION

- Masked for high contrast and easy viewing
- Choice of most popular configurations
- Clear plastic allows duplication without having to remove x-rays from mounts
- Archival quality material for extra protection
- Pocket style mount for easy insertion & removal
- Space for individual notation in pen or pencil
- Ultra thin for compact filing

LEDERMIX®

CEMENT IS BACK





\$126.00

Each

007699 Ledermix Cement Powder 3g



\$36.15

Each

007696 Ledermix Hardener 'N' 2.5 mL

- 1 INDICATIONS
- Reversable Pulpitis

2 MECHANISM OF ACTION

- Short term release of corticosteroid to reduce inflammation
- Short term release of antibiotic
- Long term release of Calcium
 Hydroxide will kill bacteria and encourage pulp repair and dentine bridge formation

TECHNIQUE

- For Spot Application ONLY on the pulpal wall NOT on the buccal or lingual walls of the cavity
- Limit application * 2.5 3.0 mm
- Ensure Ledermix Cement is sealed by a layer of glass ionomer cement.